## **Queensland seniors** —a snapshot of older Queenslanders

### **People**



An estimated **864,516** residents aged 65 years and over in June 2021...

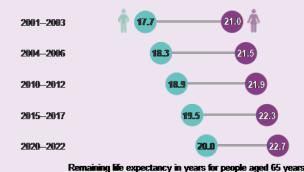
...by June 2023, this had increased to **926,752**, and for the first time, Queensland had over **100,000** residents 85 years and older.

The number of older Queenslanders has more than doubled since 2001...



1971 1981 1991 2001 2011 2021 2031 2041 2051 2061 2071

## Male and female life expectancy at age 65 is increasing and the gap is shrinking



commany at years an people ages

#### In 2021:

8.2% spoke a language other than English

Almost 1 in 3 were born overseas

#### Wellbeing

Older Queenslanders are living longer...but men have higher rates of hospitalisations for heart disease and diabetes than women, and they are more likely to be overweight or obese, and more likely to drink at risky levels.

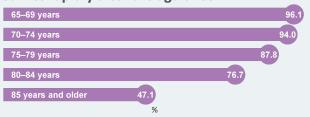
Women, on the other hand, are more likely to be admitted to hospital for injuries resulting from a fall.

# Older men were much more likely than women to drink at risky levels



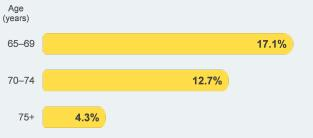
% of persons aged 65 years and ove

# The proportion of people with a licence declines rapidly after the age of 85

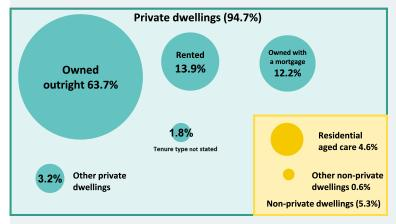


Older Queenslanders are driving, volunteering and caring for others, however, these activities decline with age.

## Around 1 in 6 older Queenslanders aged 65–69 years had provided unpaid child care



### Housing and living arrangements



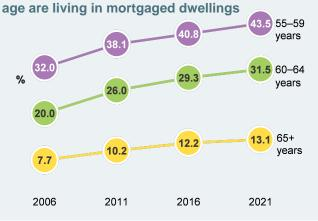
For our oldest Queenslanders (85 years and older):

- more than 3 in 4 older Queenslanders were living in private dwellings in 2021
- almost 1 in 5 Queenslanders were living in residential aged care in 2021
- 27,416 were receiving a home care package in 2022–23
- **50,075** were receiving support from the Commonwealth Home Support Programme in 2022–23.

Almost **95%** of older Queenslanders at home during the 2021 Census, were living in private dwellings.

- almost 2 in 3 lived in homes with at least 2 spare bedrooms
- around 15% were renting
- women were more likely than men to live alone, and this increased with age.

## More people approaching and beyond retirement



### **Economic security**

Older Queenslanders are staying in the labour force longer, especially older women.



Intended retirement ages are increasing as well; **53.1%** of people 45 years and over in 2020–21, intend to retire between 65–69 years



Superannuation coverage and balances are increasing, but there is a gap in the median balances for men and women persists, narrowing with age (2020–21).

The gap in the median superannuation balance between men and women decreases with age

